Features

- Vanity Base Unit
- Available in 4 Finishes: Glossy White, Anthracite, Sandy Grey, and Wenge
- Free standing installation with 4 legs in bright chrome
- Two soft close drawers; one soft close door with 105 degree opening capability for easy cabinet access
- Fully Assembled
- Structure and front made of engineered wood in wood finishes and high gloss lacquered
- Handle integrated in front of furniture
- Hidden hanging bracket directly assembled with great resistance and depth regulation
- Made in Spain

Elegance 80 Base



SKU# | Option:

- Elegance 80 AN Base | Anthracite
- Elegance 80 SG Base | Sandy Grey
- Elegance 80 WE Base | Wenge
- Elegance 80 WG Base | Glossy White

Finishes



Anthracite



Sandy Grey



Wenge



Glossy White

Collection
Elegance Vanities

Model | Elegance 80 Base Dimensions Metric

1 inch = 2.54 cm 1 inch = 25.4 mm



1051 Lea Drive - Collegeville, PA 19426 Tel. 215 513 9400 - Fax 610 831 0215

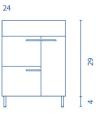
www.wsbathcollections.com - info@wsbathcollectins.com

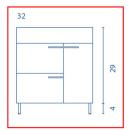
Product Specs Sheets

ELEGANCE

UNIT







TECHNICAL INFORMATION

STRUCTURE: High gloss lacquered 5/8 in. board and melamine 5/8 in. board

FRONT: High gloss lacquered 5/8 in. board and melamine 5/8 in. board

HANDLE: Sandy grey - Matt white finish / Essence wenge - Matt black finish /

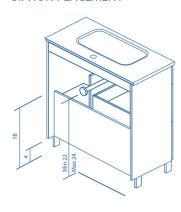
White - Metallic bright chrome finish.

HINGE: 105° opening, Ø 1 in. cap, easy assembly and soft closing system.

PIEDS: ABS, metallic in the finish of the handle.

TUBE DEPTH: Tube depth $2^{3/4}$ in.

SIPHON PLACEMENT





Collection
Elegance Vanities

Model | Elegance 80 Base Dimensions Metric

1 inch = 2.54 cm 1 inch = 25.4 mm



1051 Lea Drive - Collegeville, PA 19426 Tel. 215 513 9400 - Fax 610 831 0215

www.wsbathcollections.com - info@wsbathcollectins.com